How to Backup the XL's Setup Information

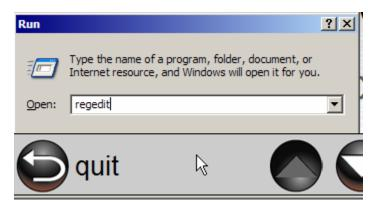
Virtually all of the XL's calibration and setup information is stored in the Windows Registry on the embedded computer. This information includes: lens focus positions, maximum height of the Z-axis, velocity and acceleration parameters, the mechanical tweaks, the autofocus height, the Rotary Y-axis position, etc.

After an XL has been completely initialized and has successfully passed all Production tests, save this information on disk before the machine leaves the building.

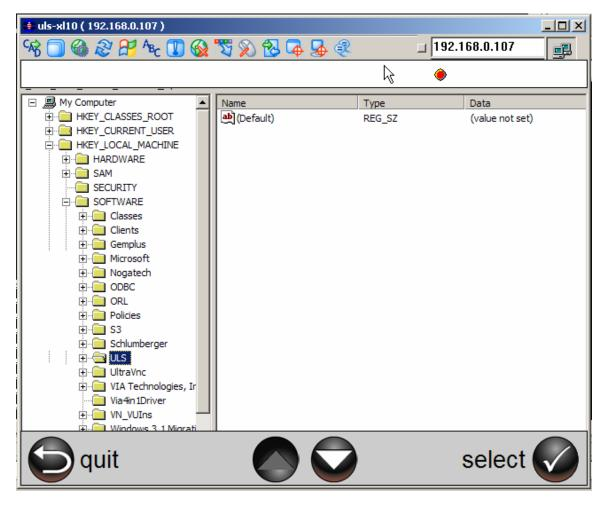
To do so, connect to the XL via the VNC remote software. After connecting, click the "Windows" key at the top of the VNC screen. You should get a Windows menu. Select "**Run...**".

🔹 uls-xl10 (192.168.0.107)			
98 🗍 🍪 🏖 🕂 Az 🔳 (🍪 💐 📎 🔁 樳 😔 🍭	□ 1 92	2.168.0.107
		۲	
Color	: Bla	ack	
Mode	: R/	AST	
Power	: 10	0%	
Speed	: 71	.0%	
וחח	. 10	00	
Administrator			
🛅 ftproot 🛅 ULS	Set Program Access and Defaults		
🚱 Control Panel 🗀 Program Files	7 <u>77 R</u> un	0%	
E TASKMGR.EXE		nsity 5	
Yun 2	Log Off O Turn Off Compute		select 🐼

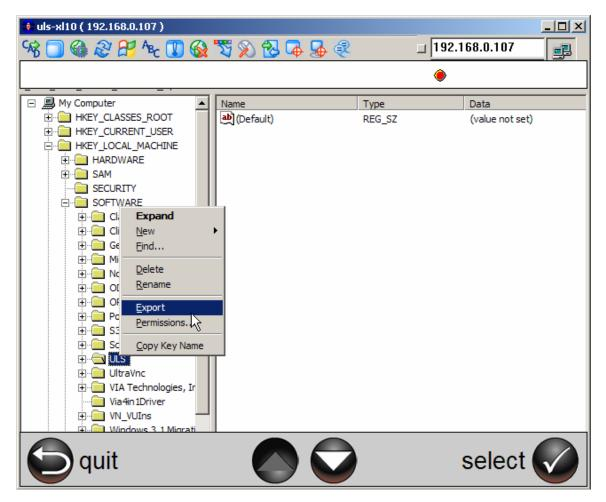
At the "Run..." prompt, type "**regedit**", and press **return**:

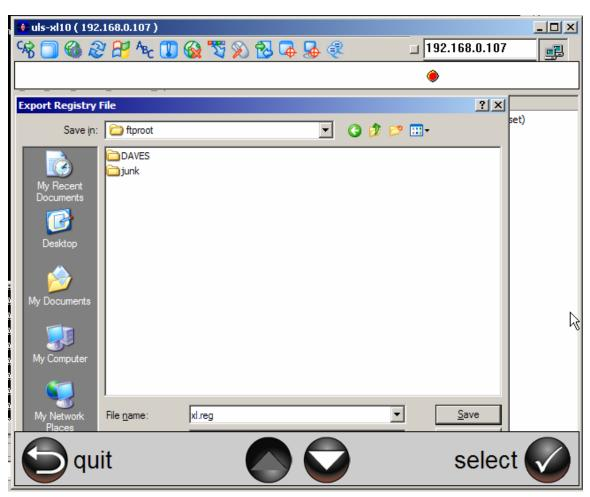


When **regedit** launches, navigate to the Registry key called HKEY_LOCAL_MACHINE\SOFTWARE\ULS, as show below.



Now right-click on the ULS key and select "export":





Save the data to a file called "c:\inetpub\ftproot\xl.reg", as shown below.

Now transfer this file to the computer where we're archiving XL backup files. To do this, press the File transfer button at the top of the screen, the one that looks like this:

P.

Select the **xl.reg** file saved previously on the **REMOTE MACHINE** (which is the XL) located in the directory **c:\inetpub\ftproot**. Select a target directory on the **LOCAL MACHINE** (your computer). Below is an example. I'm transferring the file to the TEMP directory on my C: drive. Press "<< **Receive**" to transfer the file:

File Transfer with <uls-xl10 (="")="" 192.168.0.107=""> - Ultr@VNC</uls-xl10>									
(C:) - Local Disk 💌	LOCAL MACHINE				(C:) - Local Disk 💌 REMOTE MACHINE 🚺				
C:\TEMP\				C:\inetpub\ftproot\	inetpub\ftproot\				
Name	Size	Modified	•		Name	Size	Modified		
readme.htm redist.txt reinote.htm servo.exe SETUP.EXE SETUP.EXE SETUP.64.EXE setupsp5.exe slerrors.htm sp3express.exe temp.las text.tff toc.htm uncol.exe usbicon.gif wfp.htm xl.reg xpversion.bmp	4.23 Kb 2.65 Kb 34.42 Kb 876.50 Kb 19.50 Kb 62.50 Kb 6.260 Kb 6.260 Kb 6.26 Kb 6.20 Kb 388 bytes 4.19 Kb 56.00 Kb 929 bytes 12.08 Kb 3.48 Kb 1015.71 Kb	11/29/2000 16:34 06/13/2000 13:47 07/27/2000 18:22 01/21/2005 19:06 12/11/2002 12:04 05/08/2002 12:25 06/13/2000 12:25 05/3/2000 12:25 05/27/2003 16:37 01/30/2003 15:34 01/24/2003 14:07 11/29/2000 16:34 12/29/1999 21:22 04/07/2003 09:59 12/29/1999 21:22 02/22/2006 06:15 08/24/2005 10:09		Send >> << Receive	() (DAVES) (junk) event.log kl.reg xlprofw.hex-v102-xl12 xlprofw.hex-v102-xl9200		02/22/2006 01:34 02/22/2006 06:15 02/27/2005 10:12 02/27/2005 10:12		
> 83 File(s)/Folder(s)	1010.111.0		-		> 1 File(s)/Folder(s) select	ted for transfer			
History : > 02/21/06 15:23:01 - Transfer completed									
Progress :							File 1/1		